

Every One an Expert



eVol[®] x_R

THE SHE

- Digital analytical syringe
- Speed up and simplify laboratory workflow
- Improve accuracy and reproducibility
- Standardize results independent of operator skil

www.sge.com

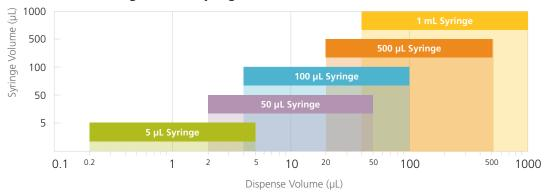
The World's First Digital Analytical Syringe

eVol xR is the coupling of two precision devices: a digitally controlled electronic drive and an XCHANGE[®] enabled analytical syringe.

- Ergonomic, comfortable and easy to use.
- Suitable for use with volatile samples.
- Variable speed of operation.
- eVol xR syringes are easily and quickly changed allowing them to be dedicated to individual liquids or methods to prevent possible cross-contamination of reagents.
- Easily calibrated by operators, and calibration factors saved for each syringe, enabling laboratories to comply with stringent global laboratory standards (e.g. GLP, GMP, FDA).
- Programmable and able to store a laboratory workflow (up to 98 steps).
- Password protection options enabling standardization of work processes.
- Inject directly onto a chromatography column with a consistent flow rate.
- eVol xR syringe stainless steel needle enables direct injection through septa.

Syringe Capacities to Suit a Range of Applications

- 5 $\mu L,$ 50 $\mu L,$ 100 $\mu L,$ 500 $\mu L,$ and 1 mL syringe capacities.
- Range of needle lengths and tips.



Volume Range of eVol Syringes

Applications include:

- Preparation of calibration standards.
- Preparation and addition of internal standards.
- Precise dispensing of aqueous and nonaqueous liquids.
- Routine dispensing.
- Sample dilution.

- Ergonomic operation with substances in a fume hood.
- GC and LC Instrument injections.
- Eliminates the need for serial dilutions.
- Micro titrations.
- TLC spotting.
- FDA methods requiring a 1 mL syringe.

eVoľx A SHARP N 2010 R&D 100 Award Winner

Improve Standard Laboratory Processes

The award winning eVol xR improves the pace of laboratory processes while delivering improved accuracy and reproducibility.

Process	Without eVol	With eVol	Benefits of Using eVol
Standard preparation	Standards prepared in a large volume flask. From this standard aliquots are individually dispensed into autosampler vials.	Standards are made up directly in the vial, including the make up solvent.	 Less glassware usage. Reduces waste fluid. Significant time saving. Improved accuracy and reproducibility.
Addition of standards	Small amounts of standard aspirated and dispensed into all samples before being transferred to an autosampler vial.	One aspiration and a fast series of repeated accurate dispenses directly into vials.	 Significant time saving. Improved accuracy and reproducibility.
Delivery of derivatization agents	Laboratory staff required to work in a fume hood with potentially hazardous materials, to prepare combinations of derivatization agents in open vials.	Process completed with eVol programmed to aspirate an amount of solvent or agent and then dispense aliquots into sealed vials, Single handed operation.	 Improved operator safety, lower spill and splash risk. Ergonomic benefits behind fume hood screen. Improved accuracy and reproducibility. Less glassware use.
Serial dilutions	Transfer of a small amount of solution to another container. Solvent added to achieve the required volume. This is repeated multiple times to obtain the required final accurate concentration.	One aspiration of the solution can be dispensed directly into the solvent to achieve the required accurate concentration.	 Complete workflow simplification. Significant time savings. Improved accuracy. Less solvent required. Less glassware used.

eVol[®]xr

GOE .

eVor

eVol xR Starter Kit

Use eVol xR to avoid problems with pipettes and dispensing organic solvents.

eVol xr for NMR

Designed for the Specific Needs of Nuclear Magnetic Resonance Spectroscopy

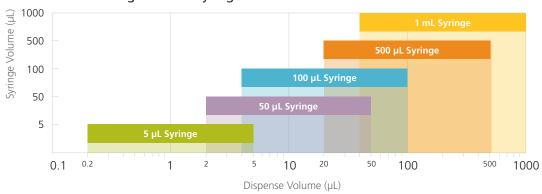
eVol xR NMR long stainless steel needles, enable in-tube sample dilution and mixing, and recovery of samples facilitating re-use of NMR tubes.

- Suitable for small sample quantities.
- Very high levels of accuracy and reproducibility.
- Can be used with specialist samples and solvents.
- Conserves high cost consumables.

Configuration for NMR

eVol syringes and needles are available separately.

- 5 μL, 50 μL, 100 μL, 500 μL, and 1 mL syringe capacities.
- 115 mm and 180 mm needle lengths.
- Bevel or cone needle tips.



Volume Range of eVol Syringes for NMR



Saving NMR Capillaries

eVol xR allows accurate manipulation of small volumes of NMR samples enabling dilution directly in the analysis tube – even in tubes with the smallest internal diameters.

Precious samples can be easily recovered to store in alternative vessels (such as inexpensive vials) rather than being left in valuable tubes. These tubes can now be emptied using eVol x_R for washing and re-use.



NMR Laboratory Experience With eVol XR

eVol xR is used at France's Laboratoire de Résonance Magnétique Nucléaire, Institut de Biologie Structurale (LRMN, IBS) with positive results. During method development the laboratory tests a large number of samples with high repetition.

The screening procedures use very small sample volumes and involve titration of samples directly in NMR tubes. The laboratory has been impressed with eVol x_R which has provided improved accuracy and decreased sample handling time.

"We use eVol for the preparation of multiple low-volume NMR tubes in parallel. eVol is reliable, accurate and practical for titrations and filling tubes with small diameters. eVol is easy and fast to use and dispenses samples accurately."

Jérôme Boisbouvier - LRMN, IBS, Grenoble, France.

eVol xr for MEPS®

Enabling MEPS Automation

MEPS[®] is Micro Extraction by Packed Sorbent, the miniaturization of conventional SPE packed bed devices from milliliter bed volumes to microliter volumes. The MEPS approach to sample preparation is suitable for reversed phases, normal phases, mixed mode or ion exchange chemistries.

MEPS advantages over conventional SPE:

- Less sample required giving you greater flexibility when you have small sample quantities.
- Less solvent used means less solvent waste and ultimately reduced expense.
- Faster preparation time, reducing from hours to minutes for improved laboratory workflow.

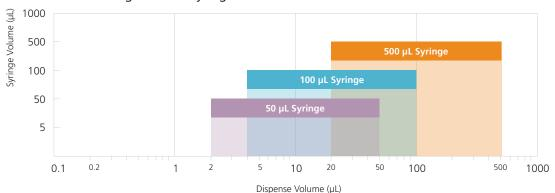
MEPS incorporates packed phase in a micro-cartridge or BIN (Barrel Insert and Needle) which is then integrated into an SGE analytical syringe to make miniaturized SPE possible. With MEPS, the sample processing, extraction and injection steps are performed using the same syringe.

Together, eVol x_R with MEPS offers improvements in workflow and resource savings. eVol custom programming enables MEPS to be semi-automated, reducing errors, and improving reproducibility.

Configuration for MEPS

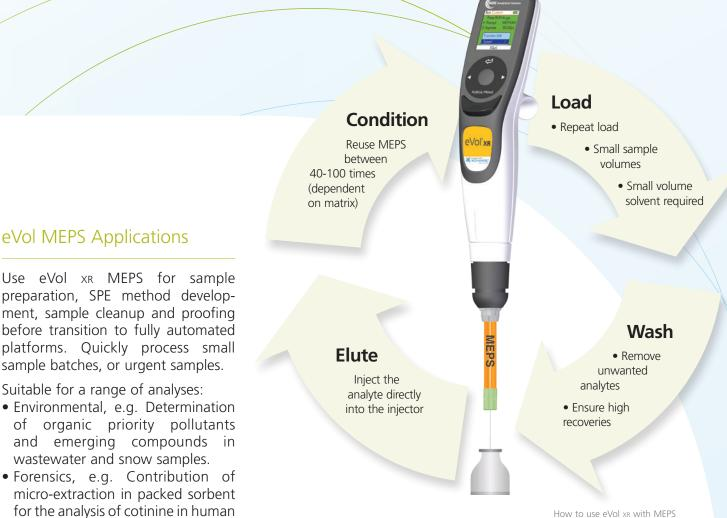
MEPS BINs are available for use with eVol MEPS syringes, with C2, C8, C18, Amino-Propyl Silane phases, for LC and GC applications.

- MEPS BINs can be used with 50 μ L, 100 μ L and 500 μ L eVol MEPS syringes.
- LC needles are 55.5 mm in length, 22 gauge and LC tipped.
- GC needles are 55.5 mm in length, 23 gauge and cone tipped.



Volume Range of eVol Syringes for MEPS





How to use eVol xR with MEPS

- Pharmaceutical, e.g. Liquid chromatographic analysis of oxcarbazepine and its metabolites in plasma and saliva.
- Food and Flavor, e.g. Determination of 2,4,6-trichloroanisole and 2,4,6-tribromoanisole in wine.
- Life Sciences, e.g. Rapid and sensitive method for determination of cyclophosphamide in patients plasma samples.

Description	Liq-Liq Extraction	Liq-Solid Extraction	MEPS Extraction	
Concentration of sample	5 ng/mL	5 ng/mL	5 ng/mL	
Extraction volume	1000 mL	20 mL	1 mL	
Volume of solvent used	150 mL DCM	3 mL DCM	0.04 mL DCM	
Concentration in solvent	33.33 ng/mL	33.33 ng/mL	125.00 ng/mL	
Final volume of extract	1 conc vol (mL)	0.2 conc vol (mL)	NO CONCENTRATION	
Concentration in final volume	5000 ng/mL	500 ng/mL	STEP REQUIRED	
Injection volume	1 µL inj	2 µL inj	2 µL inj	
Concentration of injection volume	5 ng per µL	0.5 ng per µL	0.125 ng per µL	
Concentration injection on column	5 ng	1 ng	0.25 ng	
Approx. time to prepare	Extraction to injection ~ 2-3 hours	Extraction to injection ~ 40-60 min	Extraction to injection ~ 5-10 min	
Approx. volume of waste generated	Waste generated ~1+ Liter	Waste generated ~50 mL	Waste generated <2 mL	

Extraction Comparison of LLE, SPE and MEPS

urine by GC-MS.

MEPS reduces solvent use and waste.



SGE Analytical Science (SGE) is a world renowned brand for components and consumables used in scientific analysis.

Primarily in the field of scientific glass engineering for liquid handling and separation science, since its beginnings in 1960, SGE has become the global market leader in niche areas such as autosampler syringes and GC inlet liners.

Completing the transition into Trajan after acquisition in 2013, SGE products make up a solid foundation of Trajan's portfolio and will continue to be created and supported by Trajan customer service and distribution networks worldwide.

For more information visit www.sge.com or contact techsupport@sge.com.



Approved Distribution Partner